


MiCon Contactor

Proven Cantilever Technology for Microntrollers and ASICs





Automotive / Power



Mobility



Precision Analog / Sensors

Benefits

- Boosted first pass yield
- Enhanced production reliability
- Testing at full specification values
- Improved Overall Equipment Efficiency (OEE)
- Extended maintenance intervals
- Reduced cost of test

Key Features

- Matches existing spring pin test boards for an easy and cost-efficient conversion
- Extended compliance window
- Contact motion decoupled from the test board
- Proven self-cleaning wipe
- Durable one piece design
- Low and stable contact resistance
- High current carrying capability
- Extended temperature range



High End Digital



RF

- Temperature range -60°C to +175°C
- High bandwidth of 4.5 GHz @ -1 dB
- Extended compliance window
- Durable one piece design assures low and stable CRES



MiCon Contactor

Proven Cantilever Technology for Microntrollers and ASICs

Specifications

Packages and Applications

- Packages
 - QFP, SO, QFN, DFN, SOT + other singulated, nongrid array devices
 - Minimum lead pitch o.4 mm
 - All device lead platings
- Test Handlers
 - All handler types
 - All established handler brands

Environmental

- Temperature Range
 - -60°C to +175°C

Reliability

- Contact Spring Lifespan¹
 - 1 Mio. + insertions

Electrical

- Bandwidth
 - 4.5 GHz @ -1 dB (GSG o.4 mm pitch)
- Loop Inductance
 - 3.3 nH (GSG o.4 mm pitch)
- Typical Contact Resistance²
 - Forta: 40 $m\Omega$
- Current
 - Maximum peak current: 25 A @ 1 % duty cycle³
 - Maximum continuous current: 2.5 A

Mechanical

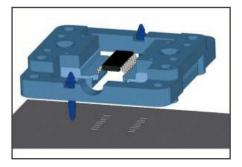
- Contact Spring Type
 - Cantilever / single piece
- Contact Spring Force
 - o.55 N/pin (normal)
 - o.4 N/pin (low force)
- Standard Test Height
 - 4.5 mm

Materials

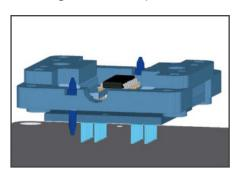
- Contact Spring Material
 - CuBe
- Contact Spring Coating⁴
 - Forta

Configurations / Interface Options

• Plunge to Board



• Through hole (on request)



Technical Standards

- Compliant to
 - ISO 9001: 2000

All specifications are subject to change without notification and are for reference only. Use contactor drawing to design interface hardware. For detailed performance specifications, please contact Cohu.

¹ Electrical resistance increase due to contamination not covered

² Typical resistance measured between Au plated sheets

³ Based on 1 sec cycle time and 20°C temp. rise

⁴ Other base materials and coatings on request